Orange Child Death Review Team

Van Nguyen Greco, MD, Professor UC Irvine, Child Abuse Pediatrician Tiffany Williams, Sr. Deputy Coroner. Orange County Child Death Review Team

- What is CDRT?
- Review suicides and identify risk factors for completed suicide
- Use of CDRT to acutely recognize increase in suicide rates in Orange County

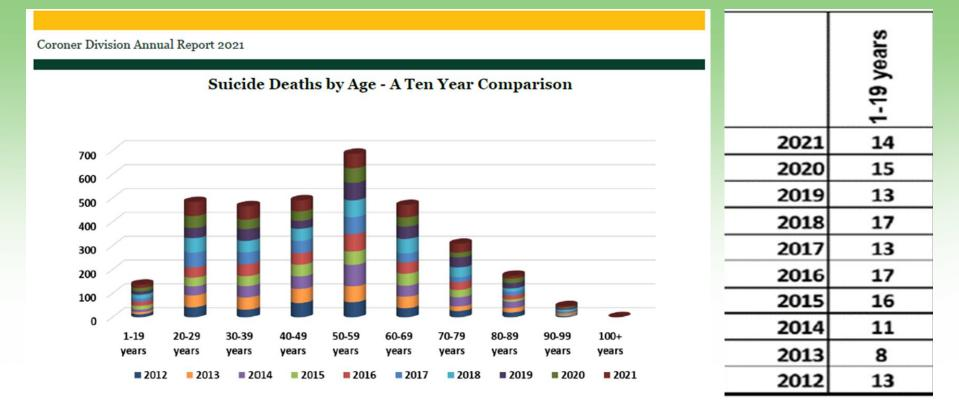












OC Coroner Annual Report 2021









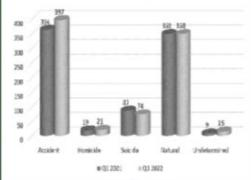
ORANGE COUNTY SHERIFF'S DEPARTMENT Caroner Division Quarter 1 Comparison Report (co

Report time frame: January - March 2022 (comparing to: January - March 2021)



MANNER OF DEATH

Comparing Gwarter 1 of 2021 to 2022, accidental deaths have increased by 9%, homicides were up by 10%, suicides were down by 14%, and naneral deaths falling under the jurisdiction of the Coroner remained the same.



Accidents

Uninterdianal prescription and Blot drug related deaths increased in 2022 to 57% of all assistantial deaths when compared to the same time frame in 2021. Traffic related deaths assessmed for 20% while falls were at 15%.



Unplanned deaths due to Mair or prescription drugs and/or othered texticity increased by 8% in the first quarter of 2022 compared to the same time period in 2021 (210 to 227).

Mathemphatemine appeared in 61% of all avardance cases which was a 13% increase compared to the first quester of 2021.

Fantanyl related deaths also showed a 9% increase (154 to 168).



Fulls decreased 2% in 2022 componed to 2021 (62 to 60) which makes then the third highset of all accidental death cases. Some level falls were most provident at 62% of all falls in 2022 which is 2% lever these 2021. Vahinder traffic related deaths increased by 14% in semperises to 2021 (70 to 80) with

Valuator truffic related deaths increased by 14% in sumparison to 2021 (70 to 80) with Auto vs. Auto up 29% from 2021 (17 to 22). Padastrian deaths associated for 25% of all valuator deaths in Quarter 1 of 2022 while in

2021 they were at 41%.

Matercycle related deaths see a 43% increase (7 to 10).

Homicides

10%

INCREASE

In 62% of the cases a factors was used.

Suicides

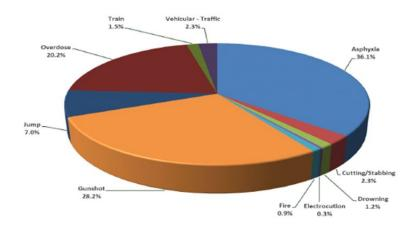
In Quantur 1 of 2022 there was a 14% decrease in addition compared to Quarter 1 of 2021.

During this time frame gundlet was the landing mathed of 31% followed by caphysis of 38%.

The sent of the Correser Dickton is legacy based on Government Code \$ 27892, which states that all constants all better located by the control was considered, surfacion to investigate. Also falling update our jurisdiction are infections diseased results against properties, destine in outside or jurisdiction are infections diseased results against properties, destine in outside or jurisdiction are infections diseased to be necessary and against a properties, destine the necessary and the substance of the sent outside the substance of the substan

"Due to some cases still under investigation within the quarter, manner of death counts and associated insights may adjust oligibily as those cases are closed

Suicide Deaths by Cause, 2021



Type of Suicide	Number of Cases
Asphyxia	123
Cutting/Stabbing	8
Drowning	4
Electrocution	1
Fire	3
Gunshot	96
Jump	24
Overdose	69
Train	5
Vehicular - Traffic	8









Mental Health Connection

- Majority with hx depression/SI
- Many known to friends/family
- Some under current treatment at time of suicide
- Significant number with no previous history but with life stressors(social/school)
- Developmental disorders







